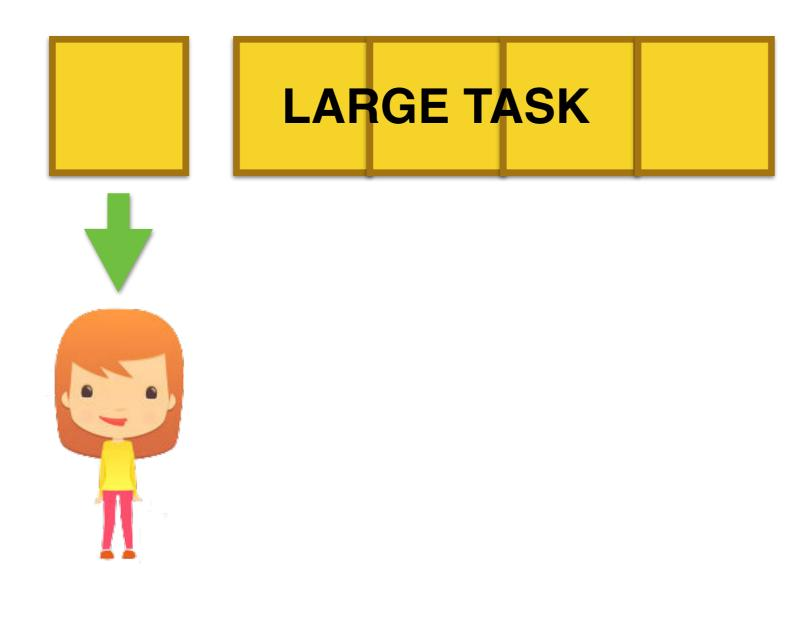
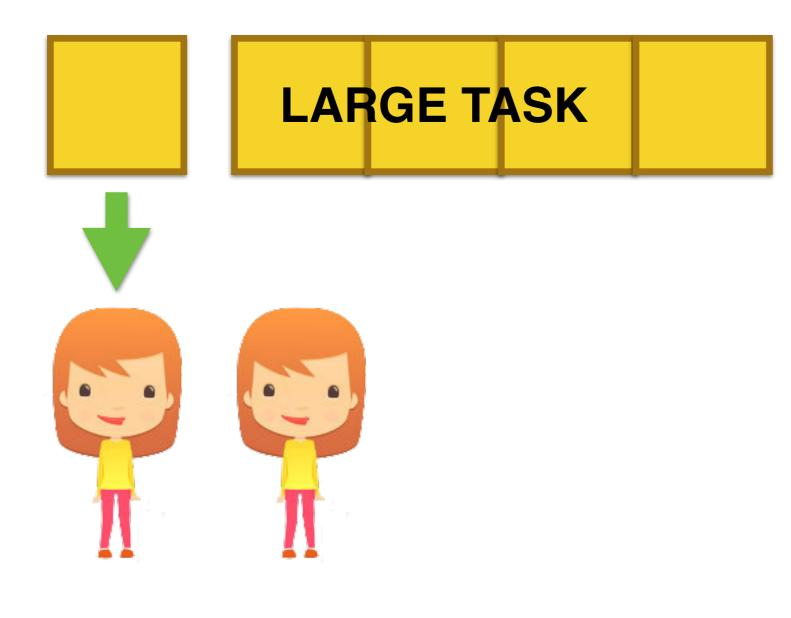
#### Introduction To Recursive Functions


D. Thiebaut — CSC212 Fall 2014

#### LARGE TASK







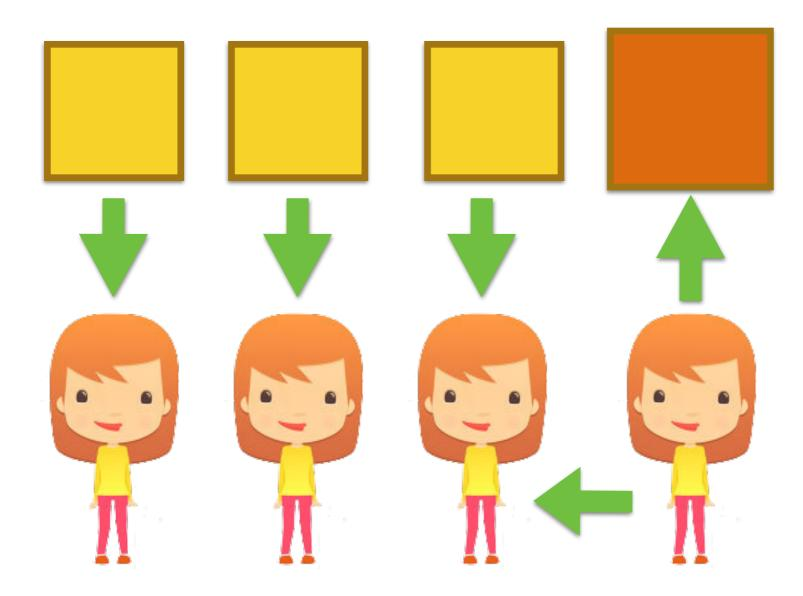


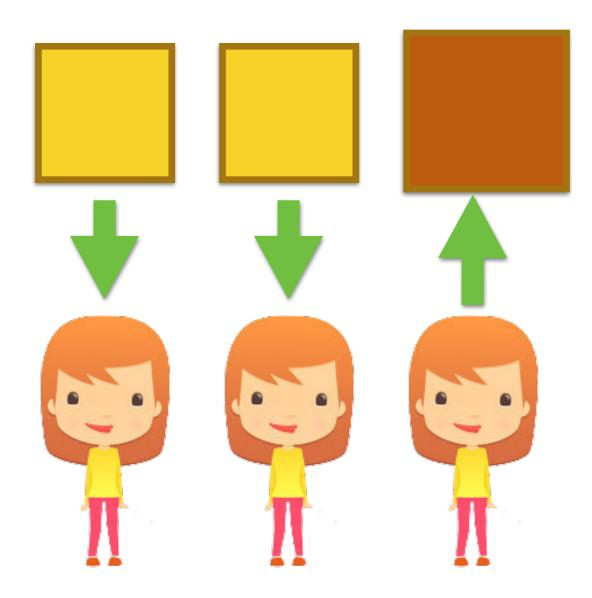



















# Important Concept: 1

- Recursive step reduces the problem in a small, but significant way, getting closer to a solution
- Work done during a recursive call builds up on the partial solution found so far.

# Important Concept: 2

- Recursion requires
  - 1. Stopping Condition

2. Recursive Step **Reducing Size of Problem** and leading closer to solution.

Examples

## Draft Algorithm, then Code

- Factorial
- Sum up an array
- Find the largest element of an array
- Find a key in an unsorted array
- Find a key in a sorted array
- Evaluate an RPN expression

#### Evaluating Time Complexity

• Factorial

private static int factorial(int n) {
 if ( n <= 1 )
 return 1;</pre>


return n \* factorial( n - 1 );
}

#### Evaluating Time Complexity

• Binary Search

```
private static int binSearch( <u>ArrayList</u> A, int low, int high, int key ) {
    if ( low > high )
        return -1;
    int mid = ( low+high )/2;
    if ( (int) A.get( mid ) == key )
        return mid;
    if ( (int) A.get( mid ) < key )
        return binSearch( A, mid+1, high, key );
    else
        return binSearch( A, low, mid-1, key );
}</pre>
```

### Tail Recursion



# Let's Revisit Fibonacci

```
private static long computeFibRecursively( int n ) {
    if ( n <= 1 )
        return 1;
    return computeFibRecursively( n-1 ) + computeFibRecursively( n-2 );
}</pre>
```

#### Fib's Call Tree

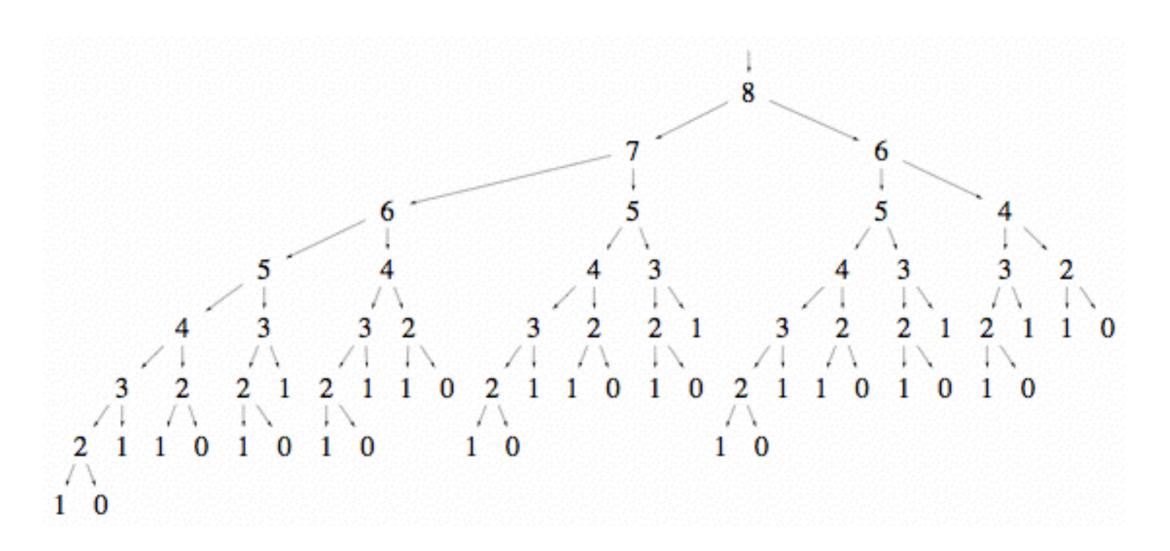
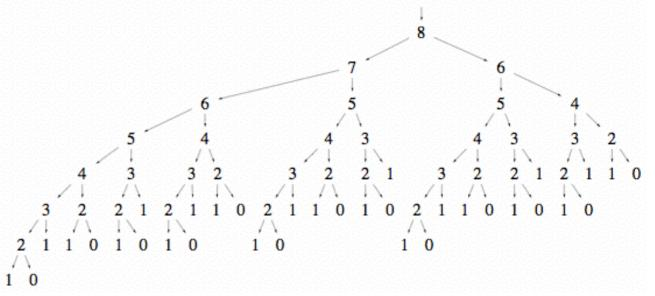


Image taken from <a href="http://www.cs.ucr.edu/~neal/2005/cs141/wikidb/uploads/fib\_call\_graph\_8.gif">http://www.cs.ucr.edu/~neal/2005/cs141/wikidb/uploads/fib\_call\_graph\_8.gif</a>



# Observations:



#### So Many leaves!

- Most of the work in the lower part of the tree, where the leaves are...
- If we could "prune" the tree, we could reduce the amount of work done...

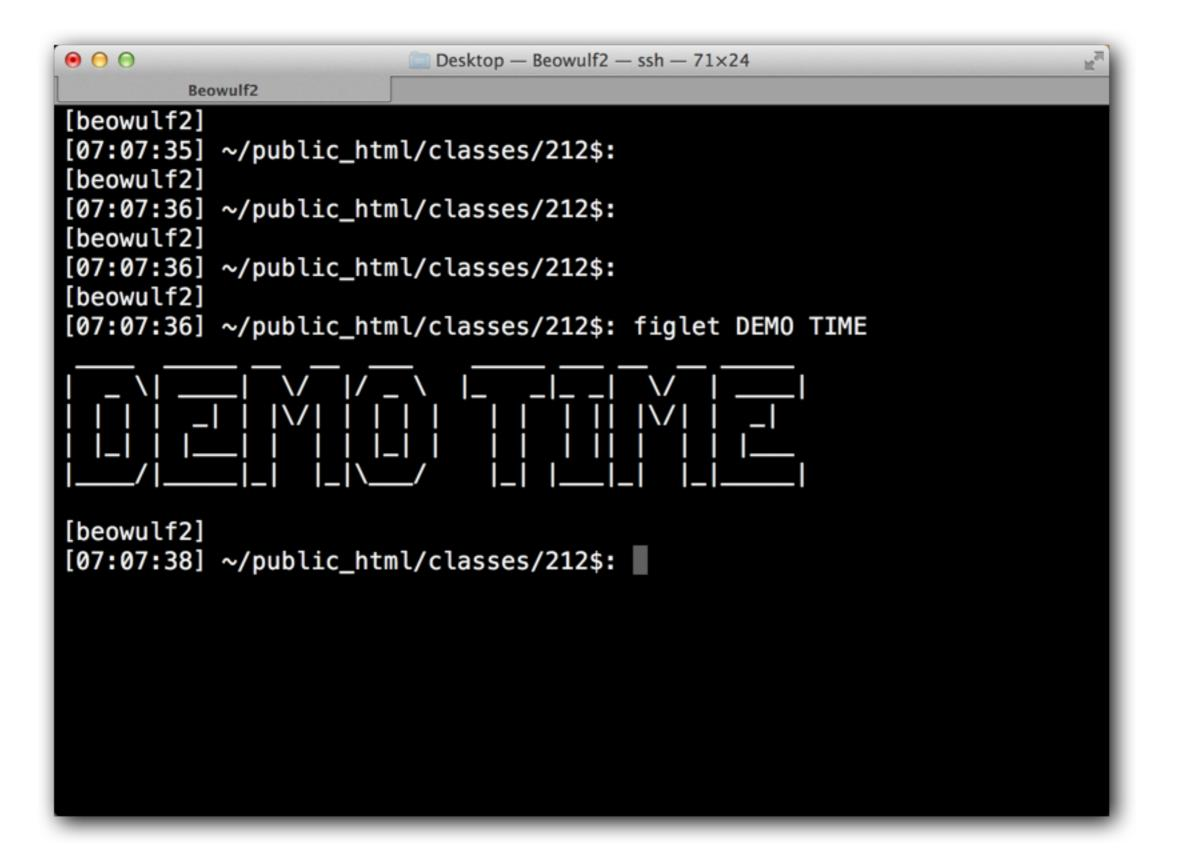
# **Solution?** Cut the Tail-End Recursion!

private static long computeFibRecursively( int n ) {
 long[] f10 = new long[] {1, 1, 2, 3, 5, 8, 13, 21, 34, 55, 89};

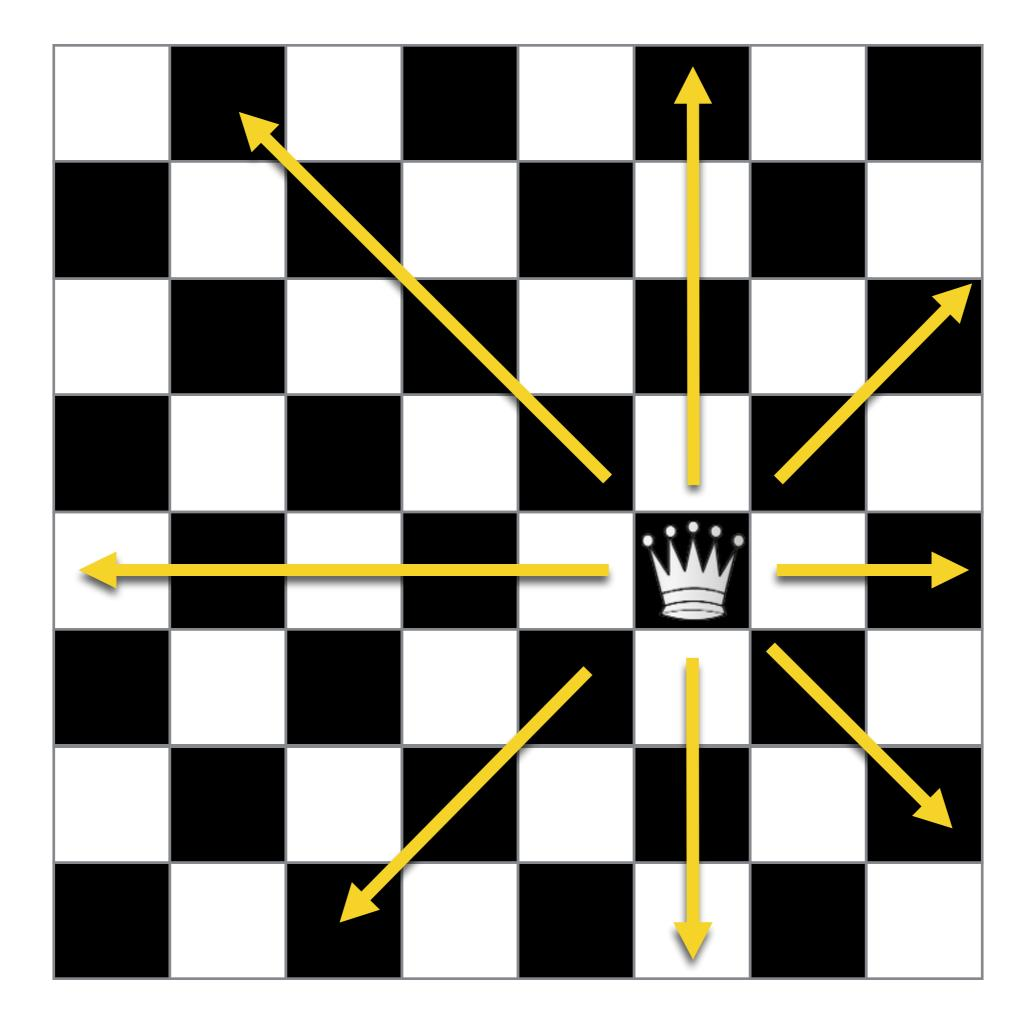
if ( n<= 10 )
 return f10[n];</pre>

return computeFibRecursively( n-1 )
 + computeFibRecursively( n-2 );

}



# The N-Queens Problem



Question: Can one put 8 queens on a chess board, such that no two queens can take each other?

# TRY IT!



#### Questions Before Coding

- What data structure can we use?
- How do we represent a placed queen?
- How do we represent a cell "covered" by a queen?
- How do we represent an empty cell?

#### Important Concept Of the Day

• **Back-Tracking**: the action of returning from recursive exploration of a sub-problem, undoing some computation, selecting a new unexplored path, and starting exploring it recursively.

